Environmental Disclosure Information – Quarterly Comparisons

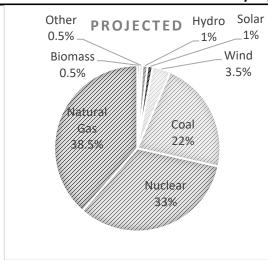
Atlantic Energy MD, LLC

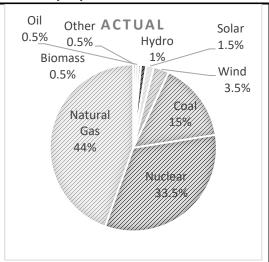
Projected Data for the 2023 Calendar Year

Actual Data for the Period 01/01/23 to 12/31/23

Generation Resource Mix A comparison between the sources of generation projected to be used to generate this product and the actual resources used

during this period.





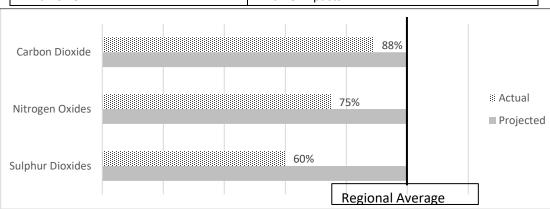
Characteristics— A description of the characteristics associated with each possible generation

resource.

Environmental

| Biomass Power | Air Emissions and Solid Waste |
|-----------------------------|-------------------------------|
| Coal Power | Air Emissions and Solid Waste |
| Hydro Power | Wildlife Impacts |
| Natural Gas Power | Air Emissions and Solid Waste |
| Nuclear Power | Radioactive Waste |
| Oil Power | Air Emissions and Solid Waste |
| Other Sources | Unknown Impacts |
| Solar Power | No Significant Impacts |
| Unknown Purchased Resources | Unknown Impacts |
| Wind Power | Wildlife Impacts |

Air Emissions – Product-specific projected and actual air emissions for this period compared to the regional average air emissions.



| Radioactive | |
|-------------------|--|
| Waste – | |
| Radioactive waste | |
| associated with | |
| the product. | |

| Туре: | Quantity: | |
|------------------------------|-----------|----------------|
| High-Level Radioactive Waste | Unknown | Lbs./1,000 kWh |
| Low-Level Radioactive Waste | Unknown | Ft³/1,000 kWh |

With in-depth analysis, the environmental characteristics of any form of electric generation will reveal benefits as well as costs. For further information, contact Atlantic Energy MD, LLC at info@AtlanticEnergyCo.com or 800-917-9133.